

Combi steamer

Project	
Item	
Quantity	
FCSI section	
Approval	
Date	

Model

Convotherm 4 easyDial

- easyDial
- 12 Shelves GN 2/1
- Electric
- Injection/Spritzer
- Right-hinged door





Key features

- ACS+ operating modes: Steam, Combi-steam, Convection
- ACS+ Extra Functions:
 - O Crisp&Tasty 5 moisture-removal settings
 - O BakePro 5 levels of traditional baking
 - HumidityPro 5 humidity settings
 - Controllable fan 5 speed settings
- easyDial: all functions can be set on one operating levelSemi-automatic cleaning system
- HygienicCare
- riygieniccare

Right-hinged appliance door

- USB port integrated in the control panel
- TriColor indicator ring indicates the current operating status
- Steam generated by injecting water into the cooking chamber

Standard features

- ACS+ (Advanced Closed System +) operating modes:
 - $^{\circ}$ Steam (30-130°C) with guaranteed steam saturation
 - $^{\circ}$ $\,$ Combi-steam (30-250°C) with automatic humidity adjustment
 - Oconvection (30-250°C) with optimized heat transfer
 - HygienicCare food safety thanks to antibacterial surfaces:
 - easyDial control panel
 - O Door handle and recoil hand shower
- easyDial user interface:
 - O Central control unit, Convotherm-Dial (C-Dial)
 - Digital display
 - Regenerating function regenerates products to their peak level
 - O 99 cooking profiles each with up to 9 steps
- Multi-point core temperature probe
- Door handle with safety latch
- Built-in preheat bridge
- Data storage for HACCP and pasteurization figures
- Preheat and cool down function

Options

- ConvoClean fully automatic cleaning system including optional singlemeasure dispensing
- Steam and vapour removal built-in condensation module (on request)
- Disappearing door more space and greater safety at work (see separate datasheet)
- Marine version (see separate datasheet)
- Prison version
- Ethernet interface (LAN)
- Available in various voltages
- Sous-vide probe, external connection
- Core temperature probe, external connection

Accessories

- ConvoLink HACCP and cooking profile management PC software
- ConvoVent 4 condensation hood with grease filter
- ConvoVent 4+ condensation hood with grease and odour filter
- Signal tower external operating-state indicator
- Banquet system (optionally as a package or individually): Plate loading trolley, loading trolley, thermal cover
- Care products for the ConvoClean fully automatic cleaning system (multiple and single-measure dispensing) and for semi-automatic oven cleaning

 ϵ



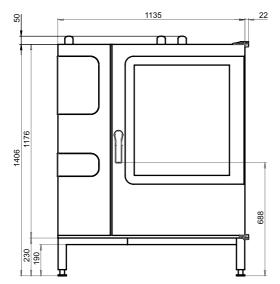


Dimensions

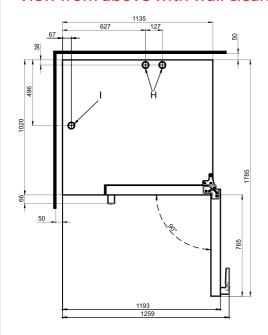
Weights

Views

Front view



View from above with wall clearances

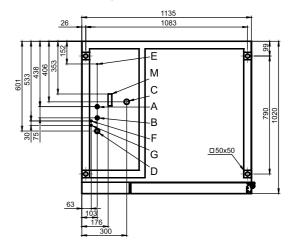


Installation instructions

Absolute tilt of unit in operation*	max. 2° (3.5%)
-------------------------------------	----------------

* Adjustable feet included as standard.

Connection positions



- A Water connection (for water injection)
- **B** Water connection (for cleaning, recoil hand shower)
- C Drain connection DN 50
- **D** Electrical connection
- **E** Equipotential bonding
- F Rinse-aid connection
- **G** Cleaning-agent connection
- H Air vent Ø 50 mm
- Ventilation port Ø 50 mm
- M Safety overflow 80 mm x 25 mm

Dimensions and weights

Width x Height x Depth 1410 x 1615 x 1170 mm Weight Empty weight without options*/accessories 235 kg Weight of packaging 45 kg Safety clearances** Rear 50 mm Right 50 mm Left (larger gap recommended for servicing) 50 mm Top*** 500 mm

- * Weight of options 15 kg max.
- ** Minimum distance from heat sources: 500 mm.
- *** Depends on type of air ventilation system and nature of ceiling.



Loading

Electrical supply

Water

Loading capacity

Max. number of food containers	
GN 1/1*	24
GN 2/1*	12
Plates max. Ø 32 cm, Ring spacing 66 mm**	74
Plates max. Ø 32 cm, Ring spacing 79 mm**	59

Maximum loading weight

GN 1/1 / 600 x 400

Per combi steamer 120 kg Per shelf level 15 kg

- * Matching loading trolley included as standard.
- ** Matching loading trolley available as an accessory.

Flectrical supply

3N~ 400V 50/60Hz*	
Rated power consumption	33.7 kW
Rated current	48.7 A
Fuse rating	50 A
RCD (GFCI), frequency converter (single phase)	Type A (recommended), type B/F (optional)
Recommended conductor cross-section	5G16
3~ 230 V 50/60Hz*	
Rated power consumption	33.4 kW
Rated current	84.0 A
Fuse rating	100 A
RCD (GFCI), frequency converter (single phase)	Type A (recommended), type B/F (optional)
Recommended conductor cross-section	4G35
3~ 200 V 50/60Hz*	
Rated power consumption	33.4 kW
Rated current	96.6 A
Fuse rating	100 A
RCD (GFCI), frequency converter (single phase)	Type A (recommended), type B/F (optional)
Recommended conductor cross-section	4G35
3~ 400 V 50/60Hz*	
Rated power consumption	33.7 kW
Rated current	48.7 A
Fuse rating	50 A
RCD (GFCI), three-phase frequency converter	Type B/F (recommended)
Recommended conductor cross-section	5G16

Water connection

Water supply	
Water supply	$2\times G$ 3/4" permanent connection, optionally including connecting pipe (min. DN13 / 1/2")
Flow pressure	150 - 600 kPa (1.5 - 6 bar)
Appliance drain	
Drain version	Permanent connection (recommended) or open tank or channel/gully
Type	DN50 (min. internal Ø: 46 mm)
Slope for waste-water pipe	min. 3.5% (2°)

Water quality

Water-supply connection A* for water injection

General requirements Drinking water, typically soft water (install water treatment system if ne-

4 - 7 °dh / 70 - 125 ppm / 7 - 13 °TH / 5 - 9 °e **Total hardness**

Water-supply connection B* for cleaning, recoil hand shower

General requirements Drinking water, typically hard water

4 - 20 °dh / 70 - 360 ppm / 7 - 35 °TH / 5 - 25 °e Total hardness

Water-supply connections A, B*

pH value	6.5 - 8.5
Cl ⁻ (chloride)	max. 60 mg/l
Cl ₂ (free chlorine)	max. 0.2 mg/l
SO ₄ ²⁻ (sulphate)	max. 150 mg/l
Fe (iron)	max. 0.1 mg/l
Temperature	max. 40 °C
Electrical conductivity	min. 20 μS/cm

^{*} See diagram of connection positions, page 2.

Water consumption

Water-supply connection A*	
Ø Consumption for cooking	8.8 l/h
Max. consumption	0.6 l/min
Water-supply connections A, B	
Ø Consumption for cooking**	13.3 l/h
Max. water flow rate	15 l/min
* Values for selecting the capacity of the water treatment system.	

PLEASE NOTE: See diagram of connection positions, page 2.

 $[\]ensuremath{^{**}}$ Including water used for cooling the wastewater.



Emissions

Accessories

Emissions

Dissipated heat

6900 kJ/h / 1.92 kW 7800 kJ/h / 2.17 kW Sensible heat

Waste water temperature max. 80 °C Noise during operation max. 70 dBA

ACCESSORIES

(Please refer to the Accessories brochure for detailed information)

Condensation hood ConvoVent 4*

Electrical supply

Rated voltage 1N~ 200-240V 50/60Hz

Rated power consumption 260 W Rated current 1.9 A Fuse rating 2.5 A

Dimensions excluding packaging

Width x Height x Depth 1137 x 240 x 1285 mm

Weight excluding packaging 97 kg Safety clearance at top** 500 mm

Condensation hood ConvoVent 4+*

Electrical supply

Rated voltage 1N~ 200-240V 50/60Hz

Rated power consumption 260 W Rated current 1.9 A Fuse rating 2.5 A

Dimensions excluding packaging

Width x Height x Depth 1137 x 373 x 1285 mm

Weight excluding packaging 120 kg 500 mm Safety clearance above**

Please observe the following points:

- This document is to be used solely for planning purposes.
- Please refer to the Installation Manual for further technical data and quidance on installation and positioning



)758200_03 ENG_GBR 08/15. © 2015 Manitowoc. Continuous improvements to the product may mean changes to the specification are made without explicit mention

^{*} Condensation hoods specially designed for stacking kits are available.

^{**} Depends on type of air ventilation system and nature of ceiling.

^{*} Condensation hoods specially designed for stacking kits are available.

^{**} Depends on type of air ventilation system and nature of ceiling.